


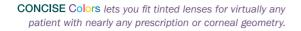
CONCISE Colors

A New, More Colorful World Of Opportunity



Introducing **CONCISE** Colors custom cosmetic and prosthetic tinted contact lenses Utilizing the Orion Vision Group's advanced tint process and custom lens designs, **CONCISE** Colors contact lenses give you the power to fit virtually any patient in natural opaque tints.







The CONCISE Colors Order Process

Refer to the **CONCISE** Colors fitting guide for specific fitting recommendations.


- 1. Ensure you have a **CONCISE** Colors diagnositic set; diagnostic assessment of tints and optional features is essential to fitting **CONCISE** Colors
- 2. Diagnostically fit the varying tint colors to determine preferred tint—note tint number
- 3. Piggyback starburst and/or limbal ring diagnostic lenses to demonstrate full cosmetic feature—note preference
- 4. For prosthetic fitting, you can piggyback underprint tint shades and/or occluded pupil to visualize full prosthetic effect
- 5. If required, assess the rotation of the Custom Soft Toric using the supplied lens (recommended for average corneas only)
- 6. If required, obtain new refraction
- Contact the Specialty Lens Division at ABB OPTICAL GROUP by dialing: 1-800-772-3911 (select option 3) Please provide the following:
 - BC/Diameter or patient HVID & K readings
 - Lens Rx
 - Color Tint #
 - Optional Cosmetic Features: Starburst, Limbal, Both
 - Prosthetic Features: Underprint Shade, Occluded Pupil, Pupil Size
- 8. Diagnostic Fitting Set is required for warranty exchange.
- 9. Average delivery time is 5-7 days.

CONCISE Colors is available from:

ABB OPTICAL GROUP

1750 No. Loop Rd. Ste. 150, Alameda, CA 94502

P (800) 772-3911 (Select option 3) F (800) 772-3922 www.abboptical.com





CONCISE Colors Platform Lens: Truly Custom, Truly Remarkable

Material	Polymacon 38%, Methafi A 55%, DEFINITIVE silicone hydrogel **	
Sphere Power	+/- 20.00 diopters in 0.25D steps	
Cylinder Power	to -4.50 diopters	
Axis	180° @ 1° increments	
Stabilization	Back Toric Prism Ballasted	
Base Curve	8.0 to 9.3mm @ 0.1mm increments	
Diameter	12.5 to 17.5mm @ 0.1mm increments	

K-Reading	Soft CL Base Curve	Diameter recommendation
Steeper <45.00mm	Steep (<8.3mm)	14.0, 14.5
Range of 41.00mm to 45.00mm	Medium (8.4mm to 8.7mm)	14.5, 15.0
Flatter than >41.00mm	Flat (>8.8mm)	15.0

Please call for more information on Custom Parameter Availability

**Single iris tint available on DEFINITIVE only.

Beauty That's More Than Surface Deep. CONCISE Colors features sub-micron size pigments, a proprietary processing technique developed by Orion Vision Group. This revolutionary process results in an incredibly smooth, vibrant pigment layer, as well as outstanding comfort. In addition to base tint options, at no additional charge, you can order a starburst effect, limbal ring, or both. These options are very important when blending the natural eye color.



41. Aqua Enhancer



46. Caribbean



43. Green Enhancer







52. Granite





56. Dark Cocoa

CONCISE Colors Tint Range

Choose from 16 best-in-class tint colors combined with your choice of starburst and/or limbal ring features.

Tint Specifications

Iris Diameters:	10.5, 12.25, 12.75,	
	13.20 (12.25 standard)	
Limbal Diameter:	12.75	
Clear Pupil:	2.8, 3.3, 4.2,	
	5.0, 5.5, 6.0	
	(4.2 standard)	

Cosmetic Feature Options

- Starburst
- Limbal Ring
- Starburst and Limbal Ring (shown here)

**Single iris tint available on DEFINITIVE only.







49. Evergreen



53. Honey



50. Pistachio

54. Chestnut

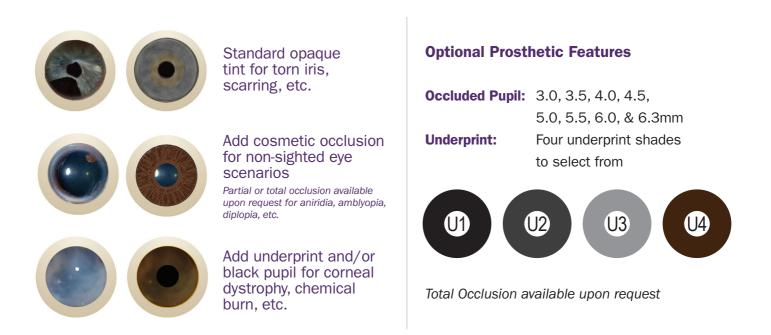




55. Pecan

CONCISE Colors: A Perfect Prosthetic Solution

Combine the extraordinary cosmetic tint options of **CONCISE** Colors with features such as black pupil or underprinting, and you have a powerful prosthetic solution for your patients.



Your First Step

It all starts with a **CONCISE** Colors diagnostic set—required for fitting. This comprehensive set provides all you need to fit **CONCISE** Colors for both cosmetic AND prosthetic applications. It even includes a Diagnostic Toric lens to assess rotation with astigmatic fits.



CONCISE Colors Diagnostic Set Components:

- Full range of 16 tints
- Clear starburst lens
- Clear limbal ring lens
- Four underprint shades
- · One occluded pupil lens
- One clear toric lens

This comprehensive 25-lens set is priced at just \$199.00.

